GALIL CAPITAL RE SPAIN, SOCIMI, S.A.

24 de abril de 2024

En virtud de lo previsto en el artículo 17 del Reglamento (UE) nº 596/2014 sobre abuso de mercado y en el artículo 227 de la Ley 6/2023, de 17 de marzo, de los Mercados de Valores y de los Servicios de Inversión, y disposiciones concordantes, así como en la Circular 3/2020 del segmento BME Growth de BME MTF Equity (BME MTF Equity), sobre información a suministrar por empresas incorporadas a negociación en el segmento BME Growth de BME MTF Equity (la **"Circular 3/2020 del BME MTF Equity"**), en sus redacciones vigentes, Galil Capital Re Spain, SOCIMI, S.A. (**"Galil Capital"** o la **"Sociedad"**), pone en conocimiento del mercado la siguiente

OTRA INFORMACIÓN RELEVANTE

Mediante la presente, se pone en conocimiento del mercado la presentación corporativa elaborada por la Sociedad dirigida a los actuales accionistas y, en su caso, a potenciales inversores.

En cumplimiento de lo dispuesto en la Circular 3/2020 del BME MTF Equity se deja expresa constancia de que la información comunicada por la presente ha sido elaborada bajo la exclusiva responsabilidad de la Sociedad y sus administradores.

Quedamos a su disposición para cuantas aclaraciones consideren oportunas.

Atentamente,

D. Jerry Zwi Mandel Presidente del consejo de administración de Galil Capital Re Spain, SOCIMI S.A.

GALIL CAPITAL RE SPAIN, SOCIMI, S.A.

24 April 2024

Pursuant to the provisions of article 17 of Regulation (EU) no. 596/2014 on market abuse and article 227 of Law 6/2023 of 17 March on Securities Markets and Investment Services, and related provisions, as well as in Circular 3/2020 of the BME Growth segment of BME MTF Equity (BME MTF Equity), on information to be provided by companies listed for trading on the BME Growth segment of BME MTF Equity (the "**BME MTF Equity Circular 3/2020**"), in its current versions, Galil Capital Re Spain, SOCIMI, S.A. ("**Galil Capital**" or the "**Company**"), hereby informs the market of the following

OTHER RELEVANT INFORMATION

The market is hereby informed of the corporate presentation prepared by the Company for current shareholders and, if applicable, potential investors.

In compliance with the provisions of BME MTF Equity Circular 3/2020, it is hereby expressly stated that the information provided herein has been prepared under the sole responsibility of the Company and its directors.

We remain at your disposal for any further clarification you may require.

Yours faithfully,

Mr. Jerry Zwi Mandel Chairman of the Board of Directors of Galil Capital Re Spain, SOCIMI S.A.



Galil Capital RE Spain SOCIMI, S.A.



www.galilcapital.es

Jerry Mandel +972-52-5499999 jerrym@galilcapital.com

24 April 2024





Disclaimer - Future Looking Statement

Certain information set forth in this presentation contains "forward-looking information", including "future oriented financial information" and "financial outlook", under applicable securities laws (collectively referred to herein as forward-looking statements). Except for statements of historical fact, information contained herein constitutes forward-looking statements and includes, but is not limited to, the (i) projected financial performance of the Company; (ii) the expected development of the Company's business; (iii) execution of the Company's vision and growth strategy; (iv) sources and availability of third-party financing for the Company's projects; (v) completion of the Company's projects that are currently underway, in development or otherwise under consideration; (vi) renewal of the Company's current customer, supplier and other material agreements; and (vii) future liquidity, working capital, and capital requirements.

These statements are not guarantees of future performance and undue reliance should not be placed on them. Such forward-looking statements necessarily involve known and unknown risks and uncertainties, which may cause actual performance and financial results in future periods to differ materially from any projections of future performance or result expressed or implied by such forward-looking statements.

Although forward-looking statements contained in this presentation are based upon what management of the Company believes are reasonable assumptions, there can be no assurance that forward-looking statements will prove to be accurate, as actual results and future events could differ materially from those anticipated in such statements. The Company undertakes no obligation to update forward-looking statements if circumstances or management's estimates or opinions should change except as required by applicable securities laws. The reader is cautioned not to place undue reliance on forward-looking statements.



Table of Contents

- 1. 2023 Highlights
- 2. Overview of GCRE Spain
- 3. Galil RE Naquera 1 Industrial Property
- 4. GCRE Sold Properties
- 5. Rent Income Analysis
- 6. RICs Valuation of Portfolio as of 31 DEC 2023
- 7. GCRE Debt Position as of 31 December 2023
- 8. Financial Statements Review
- 9. NAV (IFRS) per Share Analysis
- 10. Cash Distributions to Shareholders



2023 Highlights



GCRE: FY2023 Highlights

- On 6 June 2023, GCRE Shareholders approved a total cash dividend of EUR 3,242,200 for FY2022 and a capital reduction by reducing the par value from EUR 10.00/share to EUR 1.85/share, which increased the available reserve by EUR22,320,372.
- In FY2023, GCRE made 4 cash distributions to its shareholders totaling EUR 11,998,682 comprised of dividend, issued premium and available reserve.
- In August 2023 and October 2023, GCRE fully repaid its mortgages for the buildings located at Unio 28, and Corsega 689, respectively, in order to reduce financial expense, using cash available.
- GCRE negotiated interest rate discounts on 4 existing mortgages for 2023 from its Lenders
- In FY2023, GCRE sold 7 individual units at aggregate sale prices higher than its RICs valuations of 31 DEC 2022
- Total same store rent income increased 12% in FY2023:
 - Same store RESIDENTIAL rent income increased 17% in FY2023
 - Industrial property rent income increased 9% in FY2023
- Total same store RICS values increased 1% on 31DEC23 vs. 31DEC22, despite higher interest rate environment (implies higher discount rate used by appraisers)
- Voluntary Base Fee reduction of 10% in FY2023. Another voluntary Base Fee reduction of 5% in FY2024 (total 15% Base Fee reduction in FY2024).
- Expected dividend payment in Q2-2024 of EUR 565.5K (approx. EUR 0.208/share) subject to AGM approval



Overview of GCRE Spain



Galil Capital RE Spain SOCIMI, S.A. ("GCRE")

Overview of GCRE*

- Founded in December 2015. First Investment in May 2016
- Structured as SOCIMI (similar to US REIT)
- Shares listed on the BME Growth (Spain)
- Focus on Barcelona and Madrid Residential Buildings
- Hold properties for 3+ years, remodel interior of units and improve buildings, as needed, to be able to
 increase rents and make units more attractive for resale in the future
- Owns 7 residential buildings (6 in Barcelona and 1 in Madrid)*:
 - Approx. 10,460 M2 constructed area
 - 112 viviendas and 15 locales
- All 7 residential buildings owned 3+ years (SOCIMI min hold requirement)
- 4 residential buildings without mortgages (including early repayments of 2 mortgages in 2023)*
- GCRE, via a wholly owned subsidiary, GALIL RE NAQUERA 1 S.L.U. ("GALIL NAQUERA"), owns an industrial property in Valencia. The industrial property is comprised of 5 separate modules with an aggregate constructed area of approx. 52,103 M2, on a parcel of 83,749 M2.



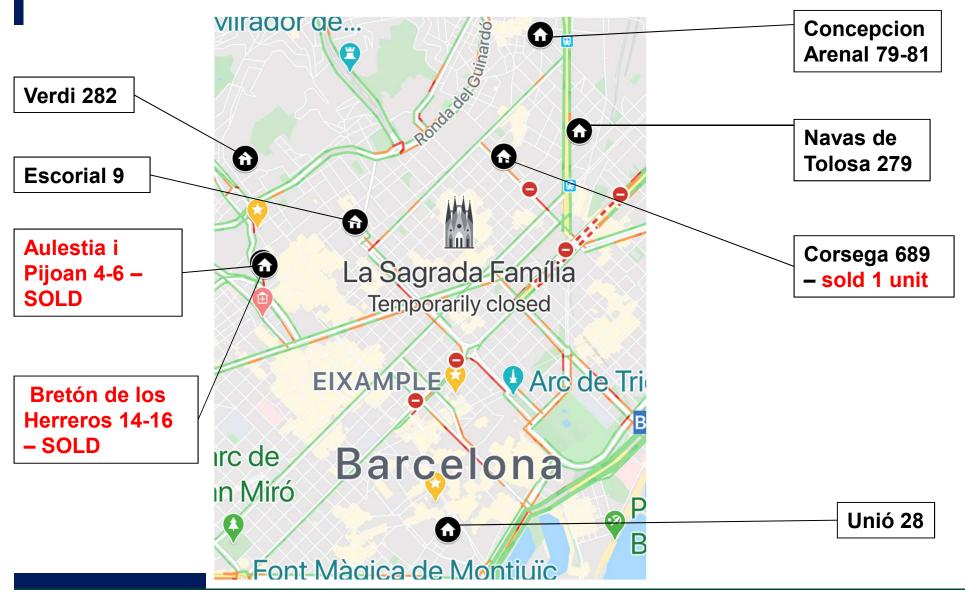
Galil Capital RE Spain SOCIMI, S.A. ("GCRE")

Overview of GCRE - Cont'd *

- On 20 December 2022, GCRE completed the sale of 3 buildings (2 buildings in Barcelona and 1 building in Madrid) for aggregate sale price of Eur 18,296,600. In 2022, GCRE also sold 13 individual units in 2 buildings for an aggregate sale price of EUR3,234,650.
- In FY2023, GCRE sold 7 individual units (6 units in Madrid and 1 unit in Barcelona) for an aggregate sale price of Eur 1,871,000.
- On 6 June 2023, **GCRE** Shareholders approved the following issues (among other issues):
 - Total cash dividend of EUR 3,242,200 for FY2022 (of which EUR 2,005,719 was distributed on 2 March 2023 and EUR1,236,481 was distributed on 22 June 2023).
 - Capital reduction by reducing the par value from EUR 10.00/share to EUR 1.85/share, which increased the available reserve by EUR22,320,372.
- In August 2023 and October 2023, GCRE fully repaid its mortgages for the buildings located at Unio 28, and Corsega 689, respectively, using cash available.
- In FY2023, GCRE made 4 cash distributions to its shareholders totaling EUR11,998,682 comprised of dividend, issued premium and available reserve.



Overview of Portfolio Barcelona: 6 Residential Buildings Owned



Overview of Portfolio Madrid (inside M30) - 1 Residential Building Owned *



VILLAVERDE

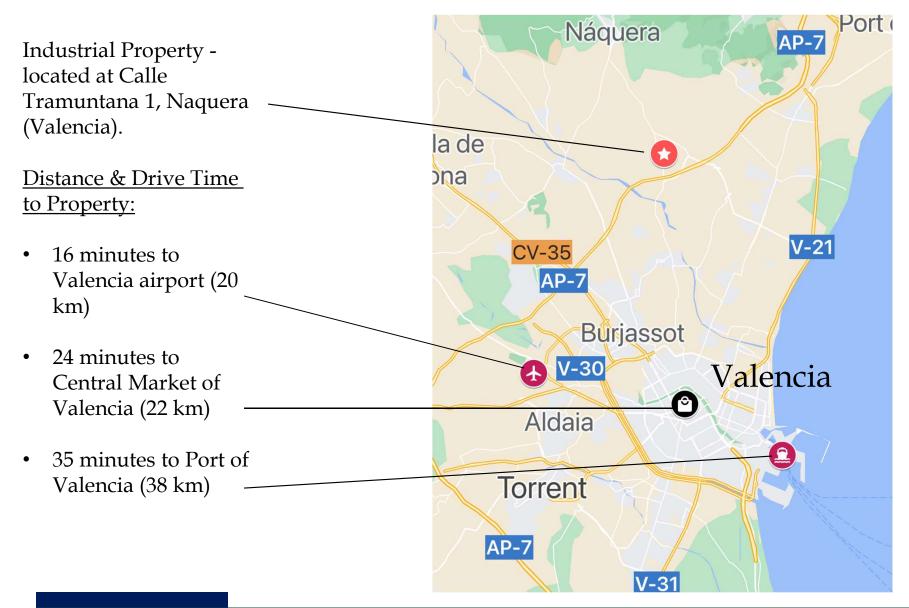
Map data #2018 Geogle, Inst. Geogr. Nacional

Alcorcón

Galil Capital

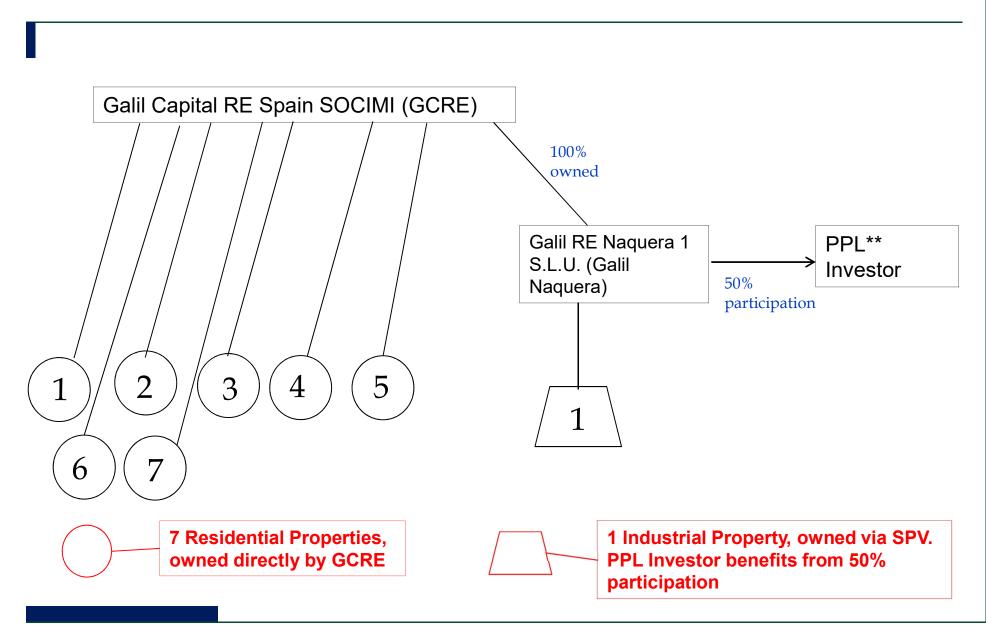


Overview of Portfolio Valencia – 1 Industrial Property Owned





GCRE Structure*



* As of 31 December 2023. ** PPL – Participating Loan



Galil Capital RE Spain SOCIMI, S.A. ("GCRE") *

Owned Properties	<u># of</u>	Date	Built Area (M2)	Number of		Mortgage
		Purchased	<u>- Catastro</u>	<u>Viviendas</u>	<u>Locales</u>	
	<u>(1)</u>					
<u>Barcelona</u>						
Unio 28 (100%)	1	05-May-16	1,787	12	4	No
Corsega 689 - DIVISION HORIZONTAL (15 units out of 16 units) (1)	15	2-Feb-17	1,367	14	1	No
Escorial 9 (100%)	1	17-Jul-18	1,603	14	2	Yes
Verdi 282 (100%)	1	20-Jul-18	851	13	2	No
Navas de Tolosa 279 (100%)	1	16-May-19	658	9	1	No
Concepcion Arenal 79-81 (100%)	1	16-Dec-19	2,873	24	3	Yes
Total Owned Barcelona			9,139	86	13	
			,			
<u>Madrid</u>						
Granada 12 - DIVISION HORIZONTAL (28 units out of 56 units) (2)	28	06-Mar-17	1,321	26	2	Yes
Total Owned Madrid			1,321	26	2	
GRAND TOTAL - OWNED			10,460	112	15	
			_,			
SOLD Properties						
Breton de Los Herreros 14-16 (100%) - SOLD	1	19-Oct-16	1,287	11	4	
Aulestia I Pijoan 4-6 (100%) - SOLD	1	19-Oct-16	1,281	11	4	
Bejar 23 (100%) - SOLD	1	27-Dec-17	2,041	21	5	
		_/ 2001/	2,341			
GRAND TOTAL			10,460	112	15	
(1) Corsega 689 - sold 1 vivienda						
(2) Granada 12 - sold 18 viviendas						



Galil RE Naquera 1 -Industrial Property



Galil RE Naquera 1, S.L. ("Galil Naquera")

Galil Capital RE Spain SOCIMI, S.A. ("GCRE"), via a wholly owned subsidiary, GALIL RE NAQUERA 1 S.L.U. ("GALIL NAQUERA"), completed the purchase of an Industrial property in Naquera (Valencia) on 29 April 2021.

The property is located at Calle Tramuntana 1, Naquera (Valencia). The property is comprised of 5 separate modules with an aggregate constructed area of approx. 52,103 M2, on a parcel of 83,749 M2 (the "Property").

Total purchase price paid – EUR9,000,000 for the property + closing costs. As of 31 December 2023, the Property had an appraised value (RICS) of **EUR15,770,000**.

GALIL NAQUERA has 3 lease agreements.

Total FY2023 Rent Income – EUR1,170,080.

Galil Naquera received a participation loan with a 50% participation of net income and future capital gains.



Galil RE Naquera 1, S.L. ("Galil Naquera")

Industrial Property

Module	Constructed Area M2	Status	Description
Module 1	13,557	Leased	Industrial
Module 2	28,742	Leased	Industrial
Module 3	1,305	Leased	Industrial
Module 4	2,578	75% Vacant	Office building
Module 5	5,921	Leased	Industrial
TOTAL	52,103		

The property is comprised of 5 separate modules with an aggregate constructed area of approx. 52,103 M2, on a parcel of 83,749 M2.

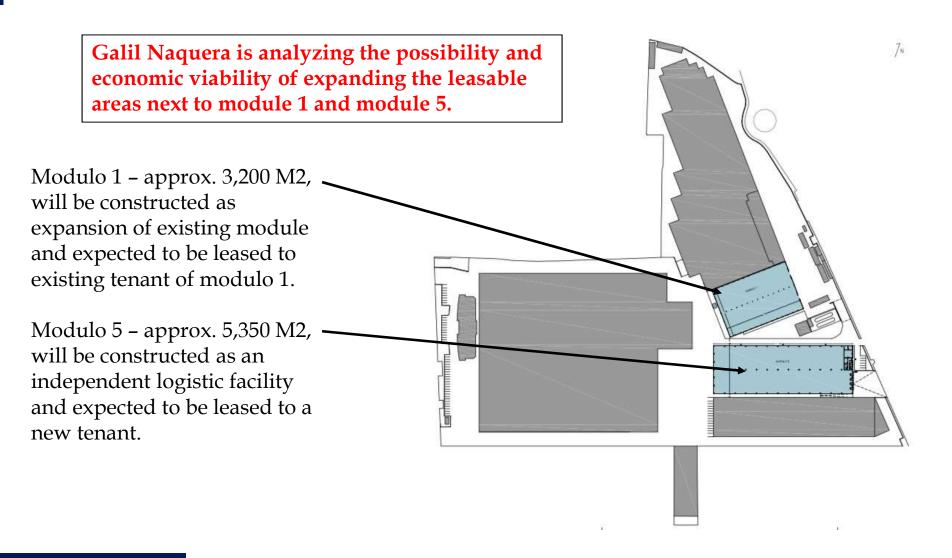
Vacant land (areas 6 & 7) – allows for the construction of additional space.





Galil RE Naquera 1, S.L. ("Galil Naquera")

Industrial Property





Galil RE Naquera 1, S.L. - Funding

Financing Type	Amount (EUR)	Main terms
GCRE Shareholders' Loan ("IBL")	2,450,000	Senior to Participating Loan2.5% fixed annual interest
Participating Loan ("PPL")	2,450,000	 Subordinated to GCRE IBL Guarantees performance of existing tenant Variable interest - benefits 50% of annual net income and 50% of future capital gains 2.5% fixed annual interest
Bank Mortgage	5,400,000 (4,719,687 as of 31 December 2023)	 Borrowed on 5 April 2022 12 year maturity 1.85% fixed annual interest Paid in monthly installments



GCRE Sold Properties



GCRE Sold Properties

2024* Sold Properties

- In YTD 2024*, GCRE sold 2 individual units (Granada 12, Madrid) for an aggregate sale price of EUR502,000. In addition, GCRE signed ARRAS and is in process of selling 2 additional units at Granada 12, Madrid.
- GCRE fully repaid the mortgages underlying the 2024 sold properties

FY2023 Sold Properties

- In FY2023, GCRE sold 7 individual units (6 units at Granada 12, Madrid and 1 property in Barcelona (PJE Malet)) for an aggregate sale price of EUR 1,871,000.
- Book Value of 2023 sold properties EUR 1,320,932
- Capital Gain from 2023 sold properties EUR 550,068
- GCRE fully repaid the mortgages underlying the 2023 sold properties



GCRE Sold Properties - Cont'd

FY2022 Sold Properties:

- On 20 December 2022, GCRE completed the sale of 3 buildings (2 buildings in Barcelona and 1 building in Madrid) for aggregate sale price of EUR 18,296,600:
 - Breton de Los Herreros 14-16, Barcelona
 - Aulestia I Pijoan 4-6, Barcelona
 - Bejar 23, Madrid
- In 2022, GCRE sold 12 individual units at Granada 12, Madrid (aggregate sale price of EUR 2,920,650)
- In 2022, GCRE sold 1 individual unit at Corsega 689, Barcelona (sale price of EUR 314,000)
- Aggregate Sale Price of 2022 sold properties EUR 21,531,250
- Book Value of 2022 sold properties EUR 14,195,232
- Capital Gain from 2022 sold properties EUR 7,336,018
- GCRE fully repaid the mortgages underlying the 2022 sold properties



Rent Income Analysis



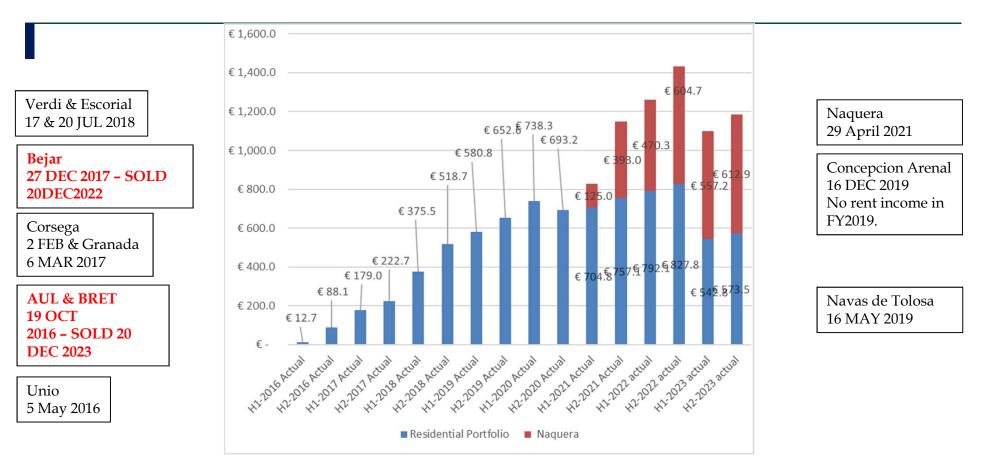
FY2023 Rent Income (in thousands of euros)

Owned Properties	Date_	<u>FY2</u>	<u>022 Rent</u>	<u>FY2</u>	2023 Rent_	<u>FY2023/</u>	<u>Comments</u>
	Purchased	Inco	ome	Inc	<u>ome</u>	FY2022	
<u>Barcelona</u>							
Unio 28 (100%)	05-May-16	€	117,715	€	145,163	23%	Principal Unit leased and started paying rent 18-
							NOV-2022
Breton de Los Herreros 14-16 (100%)	19-Oct-16	€	152,379	€	-		Sold on 20 DEC 2022
Aulestia I Pijoan 4-6 (100%)	19-Oct-16	€	179,275	€	-		Sold on 20 DEC 2022
Corsega 689 - DIVISION HORIZONTAL	2-Feb-17	€	101,731	€	132,560	30%	2 furnished units leased for TEMPORADA since
							SEP 2023
Escorial 9 (100%)	17-Jul-18	€	153,474	€	182,080	19%	
Verdi 282 (100%)	20-Jul-18	€	99,444	€	105,636	6%	
Navas de Tolosa 279 (100%) (incl Torre Malet)	16-May-19	€	70,625	€	80,656	14%	
Concepcion Arenal 79-81 (100%)	16-Dec-19	€	208,601	€	231,682	11%	
						1	
Madrid		-					
Granada 12 - DIVISION HORIZONTAL	06-Mar-17	€	283,276	-	238,497	-16%	Sold 12 units in FY2022, sold 6 units in FY2023
Bejar 23 (100%)	27-Dec-17	€	253,359	€	-		Sold on 20 DEC 2022
TOTAL Residential (excluding Breton, Aulestia, Bejar and		€	751,590	£	877,776	17%	
Granada)		Ŭ	,,,,,,,,,,,,,,,,,,,,,,,,,,,,,,,,,,,,,,,	ľ	011,110		
Industrial Proeprty Valencia (Naquera)	29-Apr-21	€	1,075,049	€	1,170,080	9%	1 tenant started paying rent in mid-FEB 2022,
	25 / 01 21		1,075,045	Ĩ	1,170,000	570	CPI linkage
GRAND TOTAL - RENT INCOME (excluding Breton, Aulestia,		€	1,826,639	€	2,047,857	12%	
Bejar and Granada)							

- Consolidated Rent Income (excluding 3 buildings sold in DEC 2022, and Granada 12) increased 12% in FY2023 vs. FY2022, due to continued improvement in leasing operations.
- Granada 12 FY2023 rent income decreased 16% due to the sell of 6 units in 2023. Owned 28 units on 31 DEC 2023 vs. 34 units on 31 DEC 2022.



Semi-Annual Rent Income (in thousands of euros)



In EUR Thousands	FY20	16	FY2	017	FY2	2018	FY2019	FY2020	FY2021	FY2022	FY2	023
Consolidated Rent												
Income	€	101	€	402	€	894	€ 1,233	€ 1,433	€ 1,980	€ 2 <i>,</i> 695	€	2,286
% increase YoY				298%		123%	38%	16%	38%	36%		-15%



RICs Valuation of Portfolio 31 DEC 2023



The following pages are based on RICs valuations prepared on residential buildings owned by GCRE and on indurial complex owned by Galil RE Naquera 1 on 31 DEC 2023.

Please note that none of the value estimates mentioned on the next page has materialized yet, and there is no assurance that such estimated values could be achieved by GCRE, when it tries to sell its properties in the future.



RICs Valuations 31 DEC 2023 - Residential

	Purchase	SQR Meter	Appraised Value	Appraised Value	Book Value of	Appraised Value	Appraised Value	FMV RICS	FMV/BV
			(RICS)(Gross	(RICS)(Gross	Buildings (Spain	(RICS)(Gross		<u>31DEC23 vs</u>	
Building	<u>Date</u>	(Catastro)	<u>Value)</u>	<u>Value)</u>	<u>GAAP)</u>	<u>Value)</u>	<u>(RICS) - per M2</u>	31DEC22	31DEC23
			FMV	FMV (excl SOLD UNITS IN 2023)	BV	FMV	FMV/ M2	FMV	
		<u>31-Dec-23</u>	31-Dec-22	31-Dec-22	31-Dec-23	31-Dec-23	31-Dec-23		31-Dec-23
		A	B4	B5	С	D	E= D/A	F= D/B5	G= D/C
Unio 28	05-May-16	1,787	€ 4,408,000	€ 4,408,000	€ 3,081,357	€ 4,143,000	€ 2,318	-6.0%	34%
Corsega 689 - sale units	02-Feb-17	1,367	€ 3,550,000	€ 3,550,000	€ 2,495,266	€ 3,559,000	€ 2,604	0.3%	43%
Granada 12 - sale units	06-Mar-17	1,321	€ 6,915,000	€ <u>5,411,460</u>	€ 3,737,784	€ 5,531,000	€ 4,187	2.2%	48%
Escorial 9	17-Jul-18	1,603	€ 5,096,000	€ 5,096,000	€ 4,236,371	€ 5,060,000	€ 3,157	-0.7%	19%
Verdi 282	20-Jul-18	851	€ 2,568,000	€ 2,568,000	€ 1,714,537	€ 2,430,000	€ 2,855	-5.4%	42%
Navas de Tolosa 279	16-May-19	658	€ 2,291,000	€ 2,096,124	€ 1,295,311	€ 2,174,000	€ 3,304	3.7%	68%
Concepcion Arenal 79-81	16-Dec-19	2,873	€ 6,517,000	€ 6,517,000	€ 4,496,007	€ 6,835,000	€ 2,379	4.9%	52%
TOTAL		10,460	€ 31,345,000	€ 29,646,584	€ 21,056,634	€ 29,732,000	€ 2,842	0.3%	39%
Naquera Industrial Property	21-Apr-21	52,103	€ 15,420,000	€ 15,420,000	€ 9,057,616	€ 15,770,000	€ <u>303</u>	2.3%	74%
TOTAL PORTFOLIO			€ 46,765,000	€ 45,066,584	€ 30,114,250	€ 45,502,000		1.0%	51%

RICs Appraised Values as of 31 DEC 2023 show an average value appreciation of 51% vs the Book Value (Spanish GAAP) of our portfolio on same date. Residential Portfolio - 39% above BV Industrial Property - 74% above BV

Spanish GAAP does NOT reflect property value appreciations based on RICs appraisals - unlike IFRS.

RICS VALUE 31 DEC 2023: Residential: EUR29,732,000 Industrial: EUR15,770,000 Total: 45,502,000



GCRE Debt Position as of 31 December 2023



GCRE Debt Position - Update

- GCRE fully repaid the mortgages underlying the 2022 and 2023 sold properties
- On 21 August 2023, GCRE fully repaid the mortgage underlying Unio 28, Barcelona EUR640,653. The mortgage Interest rate (Euribor+2.50%) increased to 6.697% on 31 July 2023.
- On 17 October 2023, GCRE fully repaid the mortgage underlying Corsega 689 EUR739,807. The mortgage Interest rate (Euribor+1.80%) increased to 4.63% on 16 December 2022, and was expected to further increase on 16 December 2023.
- In Q2-2023, negotiated with 2 banks a temporary discount on the interest rates of the 4 mortgages obtained from these banks, until the next interest rate reset date.



GCRE Debt Position As of 31 December 2023

Α	В		С		D	E	F	G	Н	
Financial	Maturity Date	Orio		Princi	_	Contractual	Loan	Loan		Building
			<u>cipal</u>		Int as of		Interest Rate before	Interest		
							temporary reduction (24 APR	<u>Rate after</u>		
Institution		Amo	ount	31-DE	<u>C-2023</u>	Interest Rate	<u>2024)</u>	discount *	<u>Savings</u>	
Bankinter	06-Mar-37	€	2,926,000	€	1,248,332	Euribor + 2.25%	5.920%	4.57%	1.35%	Granada 12 (1st)
Bankinter	04-Nov-41	€	1,000,000	€	514,674	Euribor + 1.90%	5.060%	5.06%		Granada 12 (2nd) (was 4.53% before discount until 4 NOV 2023)
Abanca	01-Mar-35	€	1,900,000	€	1,471,925	Euribor + 1.80%	5.479%	*		Escorial 9
Abanca	01-May-36	€	2,100,000	€	1,777,496	Euribor + 1.80%	4.250%	**		Concepcion Arenal 79-81
TOTAL		€	7,926,000	€	5,012,427					
* In discussion	s with lender for an	intere	st rate discou	unt. **	Interest rate	e up to 1 May 2024	4.			
GALIL RE NAC	QUERA 1 SL									
Financial	Maturity Date	Orig	<u>inal</u>	Princi	ipal	Interest Rate				Building
		Prin	<u>cipal</u>	<u>Αmoι</u>	int as of					
Institution		Amo	<u>ount</u>	31-DE	<u>C-2023</u>					
Sabadell	31-Mar-34	€	5,400,000	€	4,719,687	1.85% fixed	1.850%			Naquera Industrial Property
GRAN TOTAL		€	13,326,000	€	9,732,114					

4 buildings without mortgage: Verdi 282, Navas de Tolosa 279, Unio 28 and Corsega 689.



Financial Statements Review



31 December 2023 Audited Consolidated Financial Statements (IFRS)

We publish our consolidated H1 and annual consolidated accounts in accordance to IFRS guidelines. In addition, we also publish our individual annual accounts in accordance to Spanish GAAP which are mandatory by Spain Tax Authorities.

Spanish GAAP Accounts	 Investment properties are recorded at cost. <u>Required by:</u> Hacienda (Taxes) SOCIMI (dividend calculations)
IFRS Accounts	 Investment properties are recorded at fair market value (RICs). NAV (IFRS) - better indication of theoretical share value Does not have tax implications or affect dividend calculations



31 December 2023 Audited Consolidated Financial Statements (IFRS)

English Translation for Convenience Purposes

FMV of Properties is based on RICs Valuations from 31 DEC 2023



31 DEC 2023 Consolidated Financial Statements (IFRS) English Translation for Convenience Purposes

Balance Sheet – Assets – IFRS (Expressed in Euros)

	Assets			Notes	31/12/2023	31/12/2022
	Non- current					
Investment		Property, plant and equipment			17,448	2,506
Property at FMV		Investment property		4	45,502,115	46,123,000
(RICs)		Long-term investments		6.1	249,759	195,034
			Non-current Assets		45,769,322	46,320,539
D 1 1/2 11 1 1	Current					
Reclassified back to		Non-current assets held for sale		5	-	642,000
Investment	V	Trade and other receivables		6.1	375,170	365,224
Property		Customers			269,230	290,281
		Current tax asset		9	105,939	74,943
A (E)/2022		Short- termn Investment	•	6.1	733,341	105,140
Aggregate FY2023		Prepayments for current assets			-	10,426
cash distributions –		Cash and cash equivalents			3,237,368	16,979,907
EUR11,998,682			Current Assets		4,345,879	18,102,698
Total Assets	➡ Total Assets				50,115,200	64,423,238

Notes 1 to 19 are an integral part of these financial statements for the period ended December 31, 2023



31 December 2023 Consolidated Financial Statements (IFRS) English Translation for Convenience Purposes

Balance Sheet - Equity and Liabilities – IFRS (Expressed in Euros)

	Equity and liabilities	Notes	31/12/2023	31/12/2022
	Equity	8		
Equity Capital	Share capital	Ū	5,066,588	27,386,960
			13,703	1,317,420
	Reserves in parent companies		25,339,338	12,938,002
	Reserves in Consolidated Companies		3,235,982	3,084,156
	Own shares and equity holdings		(293,316)	(289,650)
	Retained earnings		462,725	897,958
	Total Equity		33,825,019	45,334,846
	Liabilities			
Provision made	Non-current			
	Non-current provisions	11	3,356,192	3,105,000
for PPL Investor	Debt with financial institutions	6.2	8,941,884	11,439,840
	Other financial liabilities	6.2	2,797,028	2,795,864
Long term Debt	Total Non- current liabilites		15,095,104	17,340,704
with banks	Current			
	Non-current provision		-	7,182
Short term Debt	Short- term borrowings		1,088,864	1,220,015
with banks	Debt with financial institutions	6.2	912,251	1,075,933
with Daliks	Other financial liabilities	6.2	176,613	144,082
	Trade and other payables	6.2 y 7	102,673	520,492
	Creditors		24,968	489,166
	Tax, Social Security and Government entities	9	77,705	31,326
	Advances from customers		3,540	-
<u>31-DEC-2023</u>	Total Current Liabilities		1,195,077	1,747,689
32.5% Total Liabilities /	Total Liabilities		16,290,181	19,088,392
Total Assets				
	Total equity and liabilities		50,115,200	64,423,238

Notes 1 to 19 are an integral part of these financial statements for the period ended December 31, 2023



31 December 2023 Consolidated Financial Statements (IFRS) English Translation for Convenience Purposes

Income Statement – IFRS (Expressed in Euros)

	Continuing activities	Notes	31/12/2023	31/12/2022
Rent Income:	Gross rental income	4 y 10	2,286,354	2,694,928
	Other income		2,618	2,532
	Change in fair value of	4 y 10	177,765	213,861
	investment property	4 y 10	177,705	215,001
	Employee benefits expense		(1,050)	(26,812)
	General and adminsitrative expense	10	(1,089,259)	(2,835,026)
	Other taxes	10	(179,589)	(167,300)
	Other operating expenses	10	-	(281)
	Impairment losses and changes in trading operations	6 y 10	(33,015)	(832)
	Impairment and gains/(losses) on disposal of fixed assets	4	83,734	1,550,223
OPERATING INCOME	Other results		(7,139)	22,879
	Operating profit		1,240,348	1,454,171
	Finance costs		(883,459)	(556,214)
Financial Expense	Finance income	6.2 y 11	105,836	-
	Profit before tax from continuing activities		462,724	897,957
	Income tax expense	9	-	-
	Profit after tax from continuing activities		462,724	897,957
PRE-TAX INCOME	Consolidated result for the year		462,724	897,957

Notes 1 to 19 are an integral part of these financial statements for the period ended December 31, 2023



NAV (IFRS) per Share Analysis



NAV (IFRS) per Share Analysis

Share Issue Date	Number of Shares		Share Price		uity Capital sed	Comments
28-Sep-17	2,079,986	€	10.00	€	20,799,860	(Pre-Listing - approx 39% in FY2016 and 27% in FY2017)
14-Feb-19	658,710	€	12.00	€	7,904,520	Public Rights Offering (34%)
Totals (other than average		r				
share price)	2,738,696	€	10.48	€	28,704,380	

Weighted Average Share Purchase Price of Investor who fully subscribed to FEB-2019 Rights Offering = *EUR*10.59 ("WASPP")

Source: FY2023 Audited Consolidated Annual Financial Statements (IFRS).



NAV (IFRS) per Share Analysis

		31-Dec-18		31-Dec-19		31-Dec-20		31-Dec-21		31-Dec-22		31-Dec-23
NAV (IFRS)	€	30,881,674	€	42,534,288	€	39,168,463	€	44,439,688	€ 4	45,334,846	€	33,825,019
Number of Shares												
Outstanding		2,079,986		2,738,696		2,738,696		2,738,696		2,738,696		2,738,696
Shares Owned by the												
Company (Liquidity												
Provider)		26,900		28,400		28,400		28,400		28,600		28,600
Number of Shares - NET		2,053,086		2,710,296		2,710,296		2,710,296		2,710,096		2,710,096
NAV/ Share	€	15.04	€	15.69	€	14.45	€	16.40	€	16.73	€	12.48
Accum. Cash Dividends	€	-	€	-	€	-	€	-	€	-	€	1.20
Accum Return of												
Invested Capital	€	-	€	-	€	-	€	-	€	-	€	3.23
NAV/ Share + cash paid	€	15.04	€	15.69	€	14.45	€	16.40	€	16.73	€	16.91
% over WASPP		42.0%		48.2%		36.5%		54.8%		58.0%		59.7%

- 31 DEC 2023 NAV/ Share = EUR12.48 (119.1% of WASPP)
- Aggregate cash distributions = EUR4.43 (42.2% of WASPP)
- Total Value (NAV+ Distributed Cash) = EUR16.91, 59.7% higher than WASPP.



Cash Distributions to Shareholders



Cash Distributions to Shareholders

Cash Distributions *					WASP			€	10.5900]	
Date <u>Total Cash</u> Distributed		<u>Cash /</u> Share		<u>% of</u> WASPP	Dividend			<u>ued</u> emium	<u>Reserva</u> Voluntaria		
02-Mar-23	€	2,005,719	€	0.74000	6.99%	€	0.7400	€	-	€	-
23-Mar-23	€	1,303,717	€	0.48100	4.54%	€	-	€	0.4810	€	-
22-Jun-23	€	1,236,481	€	0.45625	4.31%	€	0.45625	€	-	€	-
09-Nov-23	€	7,452,764	€	2.75000	25.97%	€	-	€	-	€	2.7500
Aggregate Cash Distributions	€	11,998,682	€	4.42725	41.81%	€	1.1963	€	0.4810	€	2.7500

Weighted Average Share Purchase Price of Investor who fully subscribed to FEB-2019 Rights Offering = *EUR*10.59 ("WASPP")